





NRP LP Learner (For NRP LMS) Quick Start Guide Rev 1.0





Learner (NRP LMS) Quick Start Guide Table of Contents



Table of Contents

TABLE OF CONTENTS	2
TABLE OF WORK INSTRUCTIONS (WI)	
REVISION HISTORY	
GENERAL INFORMATION	3
Purpose	
Quick Start Guide Structure	3
Definitions	
Acronyms	6
USER REGISTRATION (WITH NRP GID / WITHOUT NRP GID)	7
NRP GLOBAL ACCOUNT / B2C	
 WI: Initial setup (with NRP Global ID) for Accessing the Admin Interface of an Organization WI: Initial setup (without NRP Global ID) for Accessing the Admin Interface of an Organization WI: Accessing the Administrator Interface of an Organization WI: Logging Out from NRP Learning Platform 	9 .13 .18
COURSES	21
Instructor-Led Provider Courses	
Overview	.21
NRP Essentials	
NRP Advanced	
Activities in a Course	.22
HOME MENU	23



Learner (NRP LMS) Quick Start Guide Table of Work Instructions (WI)



Table of Work Instructions (WI)

WI: Initial setup (with NRP Global ID) for Accessing the Admin Interface of an Organization9
WI: Initial setup (without NRP Global ID) for Accessing the Admin Interface of an Organization13
WI: Accessing the Administrator Interface of an Organization
WI: Logging Out from NRP Learning Platform20

Revision History

Revision Number	Effective Date	Notes
1.0	09/30/2021	Initial version

General Information

Purpose

This guide provides a quick introduction to the common Learner interactions on the NRP Learning Platform, to access AAP NRP courses/curricula.

Quick Start Guide Structure

This Quick Start Guide contains information grouped into major topics, with task-specific work instructions (abbreviated WI:).





Definitions

- **AAP**: The American Academy of Pediatrics (AAP) is an American professional association of pediatricians. The Academy runs continuing medical education (CME) programs for pediatricians and sub-specialists.
- **AAP Admin**: The AAP NRP representative who manages the users in the NRP Learning Platform.
- Advanced Provider (AP): Advanced Provider focus on the course that delivers the online components of the blended learning course, who may participate in neonatal resuscitation beyond positive pressure ventilation.
- **Course/Curriculum**: A collection of learning components of the program, including the Online Learning Assessment (Adaptive eLearning) and the Exam (if Any). These online components along with respective ILE will assess and verify the foundational knowledge of the Neonatal Resuscitation Program.
- **Debrief the Debriefer**: 'Debrief the Debriefer' is the structured strategy for improving debriefing skills carried out by Instructor with the help of Instructor Mentor, who facilitate the scenario and debriefing.
- Essentials Provider (EP): Essential focus on the course that delivers the online components of the blended learning course, which is appropriate for anyone involved in the care of a newborn and who may be called on to initiate resuscitation and provide positive-pressure ventilation.
- **Guest**: A website visitor browsing the NRP Site (without active registrations) is deemed as a guest user. Existing registered users who have been deactivated can browse as guest visitor.
- **Instructor**: Instructors focus on hands-on instruction, simulation, communication, and teamwork with their NRP Providers aspirants.
- **Instructor Application**: Instructor Application is an online form that is required to be submitted by an active Advanced Provider being the initial process towards IC curriculum that could be approved/rejected/on hold by an AAP Admin evaluation process.
- Instructor Candidate (IC): Instructor Candidates are those physicians, registered nurses/nurse practitioners, respiratory care practitioners, or physician assistants with experience in the hospital care of newborns in the delivery room. An individual is deemed IC when the have completed an advanced provider curriculum and has their instructor application approved.
- **Instructor Mentor (IM)**: Instructor Mentors focus on hands-on instruction, simulation, communication, and teamwork with their Instructor Candidates.
- Instructor Toolkit / ITK: ITK contains the instructional resources and materials available in one location to help ICs, Instructors and IMs to prepare for the online instructor course learning activity and exam.
- **Instructor-Led Event / ILE / Event**: Instructor-led Events is an offline component of a curriculum which must be registered in advance on the NRP Learning Platform. A registrant can expect to do hands-on skills stations, and team-based simulations with a manikin infant. Once successfully completed, a card will be made available to the learner identifying their rank.
- Learner (not a rank): A registered user has not enrolled or enrolled to any course or has ongoing learning activities on the NRP Learning platform. These courses can be self-enrolled or assigned to the learner.



of Pediatrics

American Academy

Learner (NRP LMS) Quick Start Guide General Information



- **NRP**: The Neonatal Resuscitation Program® (NRP®) course conveys an evidence-based approach to care of the newborn at birth and facilitates effective team-based care for healthcare professionals who care for newborns at the time of delivery.
- **RQI Implementer / NRP LP Implementer / Implementer**: The RQI Partners representative who manages the users and events in the NRP Learning Platform.
- User: A guest, registered user, RQI Implementer or AAP Admin on the NRP Learning Platform.
- WI (Work Instructions): Steps with screenshots to perform a task.



An American Heart Association*

Learner (NRP LMS) Quick Start Guide General Information



Acronyms

Abbreviations	Meaning	
AAP	American Academy of Pediatrics	
AP	vanced Provider	
Ed	Edition	
EP	Essentials Provider	
IC	Instructor Candidate	
IM	Instructor Mentor	
ILE	Instructor-led Event	
IR	structor Renewal	
ІТК	structor Toolkit	
LMS	earning Management System	
NRP	Neonatal Resuscitation Program	
NRP LP	NRP Learning Platform	
RQI	Resuscitation Quality Improvement	
WI	Work Instructions	



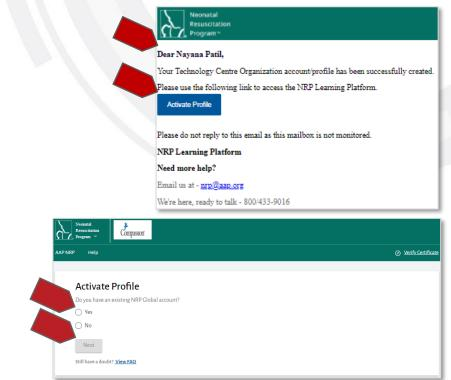
and Laerdal Program

Rev 1.0 - 09/30/2021



User Registration (with NRP GID / without NRP GID)

The user receives email when an Organization Admin adds the user in the published organization on the NRP LP. To activate the profile, a user has to follow either of the two methods:



- With NRP GID (Yes)
- Without NRP GID (No)

Once, the NRP Global Account is created, then the user can access organization profile or Global account through organization's (subdomain) URL or NRP learning Platform login URL, respectively.







NRP Global Account / B2C

The NRP LP uses an auto-generated NRP Global ID, which is the global identifier used for NRP Global Account on the NRP Learning Platform. This allows the user to link their individual consumer account with all organizational profiles that is associated by using the NRP Global ID as a single point of entry. This enables the user to use a single set of credentials to login to their customer account or any of their linked organizational profiles. The NRP Global Account can be accessed via: www.nrplearningplatform.com

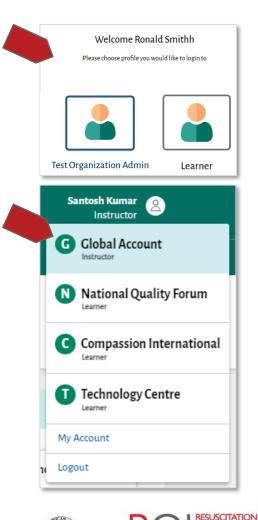
The benefits of NRP Global Account are as follows:

- Single sign on for global & organizational profiles
- Access to NRP Catalog based on Global Account
- Self-enroll to NRP curriculums
- Initiate/Resume/Complete a course assigned within the NRP LP (even after org separation)
- View Learning History of self-enrolled & Organizational assignments through dedicated dashboards
- · View the eCards achieved from all the profiles

Multiple widgets can be accessed using NRP Global ID to switch a role between Admin and Learner roles. *NOTE: The role-specific widgets are*

made available only for the users having multiple roles in the NRP LP. Switching the role is possible at any point in time.

Multiple profiles can be accessed using NRP Global ID to switch a profile between individual and associated organizational accounts. *NOTE: The drop-down shows multiple profiles to switch only for the users associated with multiple profiles (individual or organizations) on the NRP LP. Switching the profile is possible at any point in time.*

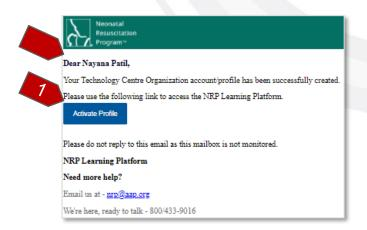




WI: Initial setup (with NRP Global ID) for Accessing the Admin Interface of an Organization

NOTE: An email is triggered when an Organization Admin is added to the published organization by an NRP LP Implementer.

Example Email – Organization profile created



1. Click on the "View Organization" button provided in an email.

The user is navigated to 'Activate Profile' page.

- 2. Select the "Yes" option (in case a user is having an account already on the NRP Learning Platform) and then click on the "Next" button.
- 3. Enter the existing NRP Global ID and click on the "Verify Your NRP Global ID".

The one-time validation code is sent to the user through an email associated with the 'NRP Global ID' entered.







Example Email – One Time Validation code Resuscita Program

Dear John Smithh

Please enter the below validation code on NRP LP and verify your account with us. If you did not initiate this request, please ignore this email. Your password won't be changed. Validation Code: **950151**

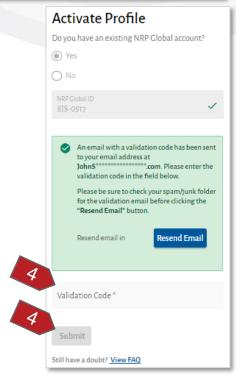
Please do not reply to this email as this mailbox is not monitored.

NRP Learning Platform

Need more help?

Email us at - <u>nrp@aap.org</u>

We're here, ready to talk - 800/433-9016



Organization Profile Details Your NRP Global ID has been successfully verified. Your Organization profile will be linked with NRP Global ID: 8NP-0005. Please review and confirm to link. Full Name Naina Rani Email Address nainarani01@mailinator.com





An American Heart Association and Laerdal Program

4. Enter the validation code in the 'Activate Profile' page and click on the "Submit" button.

The 'Organization Profile Details' success message popup appears indicating that both the retail account ('NRP global ID' account) and an organization profile will be linked.

American Academy of Pediatrics

Neonatal Resuscitation Program[®]

5. Click on the "Confirm" button to link both the accounts.

The user is navigated to an organization subdomain's 'Login' page.

A green bar at the top of the page indicates the organization profile has been created and linked to NRP Global account. Login

Vour organization profile created successfully and linked to NRP Global account. Please login with your NRP Global account credentials.

Username*

Vsername*

Password*

e

Remember Me

Forgot your Password or Username?

Iogin

Register now

Example Email – New affiliation established, and the account linked with NRP Global account.

Dear NayanaPatil, Your account has new affiliation established with Compassion International on NRP Learning Platform and linked with your NRP GID. NRP GID: 8RS-0508

Username: Ronal02

Kindly use the below link to view the affiliations and manage the account visibility

Login

Please do not reply to this email as this mailbox is not monitored. NRP Learning Platform Need more help? Email us at - <u>mp@aap.org</u> We're here, ready to talk - 800/433-9016

Example Email – Organization profile created & linked successfully

Dear NayanaPatil,

Your Org profile has been activated on NRP Learning Platform and linked with NRP Global ID. NRP GID: 8RS-0508

Usemame: Ronal02

Kindly use the below link to Login to your Compassion International Profile on NRP LP.

Login

Please do not reply to this email as this mailbox is not monitored.

NRP Learning Platform

Need more help?

Email us at - <u>nrp@aap.org</u> We're here, ready to talk - 800/433-9016

American Academy

RO RESUSCITATION QUALITY IMPROVEMENT*

of Pediatrics

An American Heart Association^a and Laerdal Program

- Enter the NRP Global ID & the Password and then click on the "Login" button.
- 7. Click on the "<Organization Name> Admin" widget.

NOTE: The role-specific widgets are made available only for the users having multiple roles in the NRP Learning Platform.

Switching a role is possible at any point in time, which is covered under the title "Switching between Roles on the NRP Learning Platform".



The Org User Interface is displayed on the 'Home' tab.



END OF INSTRUCTIONS





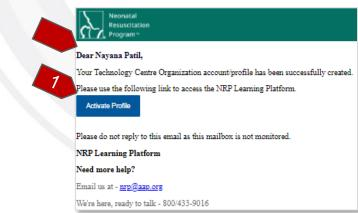




WI: Initial setup (without NRP Global ID) for Accessing the Admin Interface of an Organization

NOTE: An email is triggered when an Organization Admin is added to the published organization by an NRP LP Implementer.

Example Email – Organization profile created

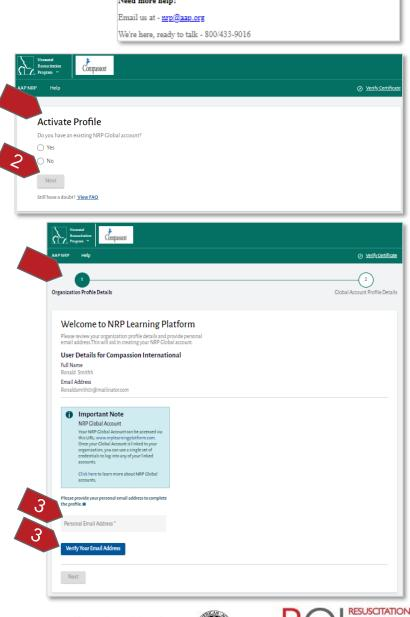


1. Click on the "View Organization" button provided in an email.

The user is navigated to 'Activate Profile' page.

2. Select the "No" option (in case a user is not having an account on the NRP Learning Platform) and click on the "Next" button.

The user is navigated to the 'NRP Global Account creation' page.



 Enter the personal email address and click on the "Verify Your Email Address" button.

American Academy of Pediatrics RQ QUALITY MPROVEMENT*

NOTE: Example Email – Onetime Validation code

4. Enter the Validation code sent

"Next" button.

through an email and click on the



Plea	ase enter the below validation code on NRP LP and verify your	account with us.
	ou did not initiate this request, please ignore this email. Your pa	
	idation Code: 52759 4	
lea	ase do not reply to this email as this mailbox is not monitored.	
NRI	P Learning Platform	
Vee	ad more help?	
2mz	ail us at - <u>nrp@aap.org</u>	
Ve'ı	re here, ready to talk - 800/433-9016	
	Recuesting Compassion	
,	AAP NRP Help	Ø Verify.Certifit
	•	2
(Organization Profile Details	Global Account Profile Deta
	Welcome to NRP Learning Platform	
	Please review your organization profile details and provide personal email address. This will aid in creating your NRP Clobal account.	
	User Details for Compassion International Full Name	
	Ronald Smithh Email Address	
	Ronaldsmith01@mailinator.com	
	1 Important Note	
	NRP Global Account Your NRP Global Account can be accessed via	
	this URL: www.arpleamingplatform.com. Once your Global Account is linked to your organization, you can use a single set of	
	credentials to log into any of your linked accounts.	
	Click here to learn more about NRP Global	
	click here to learn more about NRP Global accounts.	
	accounts. Please provide vour personal email address to complete	
	accounts. Please provide your personal email address to complete the profile.	
	accounts. Please provide vour personal email address to complete	
	accounts. PReserved provide provide provide a mail address to complete the profile_ Provide Total Address *	
	accounts. Prises provide your premonal email address to complete the profile Premori formal Address * renaldsmithol @mailini to com Verify Your Email Address	
	accounts. Prese provide your personal enail address to complete the profile @ Provud formal Address * Provud formal Address Provud formal Address Verify Your Email Address Provud for the validation code has been sent to your email address ar prov ⁺⁺⁺⁺ com Provue email address ar prov ⁺⁺⁺⁺⁺⁺ com Provue email address ar prov ⁺⁺⁺⁺⁺⁺⁺⁺⁺⁺⁺⁺⁺⁺⁺⁺⁺⁺⁺⁺⁺⁺⁺⁺⁺⁺⁺⁺⁺⁺⁺⁺⁺⁺⁺⁺	
	accounts. Presenter provide your personal email address to complete the provide. Provend transit address * renaldsmithcog@mailinator.com Verify Your Email Address Verify Your Email Address Provend transit a subfation onde has been more address to email address at rene***********************************	
	accounts. Proceed manufactures are mail address to complete the profiles Proceed from address of the profi	
	accounts. Presenter provide your personal email address to complete the provide. Provend transit address * renaldsmithcog@mailinator.com Verify Your Email Address Verify Your Email Address Provend transit a subfation onde has been more address to email address at rene***********************************	

Neonatal

A green bar at the top of the page indicates that the NRP Global account has been created successfully along with the unique identifier NRP Global ID details.

Congratulations! Your NRP Clobal account has been created successfully along with the unique identifier NRP Clobal ID -8RS-0508.



Rev 1.0 - 09/30/2021

Page 14 of 23

of Pediatrics

American Academy

The user is navigated to 'Profile creation' page.

NOTE: A unique identifier on the NRP Learning Platform "NRP Global ID" is auto generated for the user at this point that is individual to each user on the platform.

- 5. Enter the following information:
 - Username The username is by default populated with NRP Global ID but the user can create own username as well. This is allowed only at the time of Profile creation.
 - Password The password set by the user. The password must meet the following complexity requirements:
 - o At least one lowercase character
 - At least one uppercase character
 - At least one digit character
 - At least 8 characters
 - Confirm Password The password to be confirmed
 - Job Title (optional) The Job Title of the user
 - Address Line 1 The address of the user
 - Address Line 2 (optional) The additional address details if the user wishes to enter
 - Country The name of the country where the user resides
 - City The name of the city where the user resides
 - State / Province The name of the state/province where the user resides
 - Zip Code The zip code of the city where the user resides
 - Phone Number (optional) The contact number of the user



	NRP Global Account Information Please set a password for your account and provide the basic details.		
5	User Details for NRP Global Al NRP Global ID IRS-0501 Fall Name Ronald Smithh Email Address ronaldemith02@mailinatocom	ccount	
	ERS-0508	1	
	Password"	8 6/21	
	Confirm Password*	8	
		_	
	Job Title	-	
	Mailing Address		
	Address Line 2		
	Oty"		
	Emetry United States of America	-	
	State/Province *	-	
	Zip Code*		
	Phone Number	. С	
	O Work More		
6	I agree to the Terms Of Use -		
6	Home Isgree to the <u>TermsOfUse</u> -		



American Academy

DEDICATED TO THE HEALTH OF ALL CHILDREN

of Pediatrics



- Location Either Work or Home
- Terms of Use The 'Terms of Use' to be accepted

NOTE: The platform supports the US and UAE countries. The 'State' values are prepopulated in the dropdown list based on the country selected.

Compassion

6. Click on the "Submit" button.

The user is navigated to an organization subdomain's 'Login' page.

A green bar at the top of the page indicates the organization profile has been created and linked to NRP Global account.

NOTE: Example Email – New Account created

- <complex-block>
- Enter the NRP Global ID & the Password and then click on the "Login" button.

The User Interface is displayed on the 'Home' tab along with the information about the NRP Global Account.



and Laerdal Program

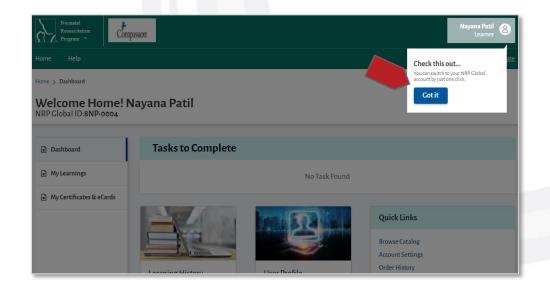
Rev 1.0 - 09/30/2021

of Pediatrics

American Academy

Need more help? Email us at - <u>nrp@aap.org</u> We're here, ready to talk - 800/433-9016







END OF INSTRUCTIONS







WI: Accessing the Administrator Interface of an Organization

NOTE: Each organization is given a custom subdomain of the NRPLearningPlatform.com domain by their Implementation Team during the Implementation Process.

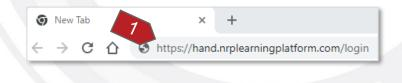
1. Using any web browser, navigate to the website:

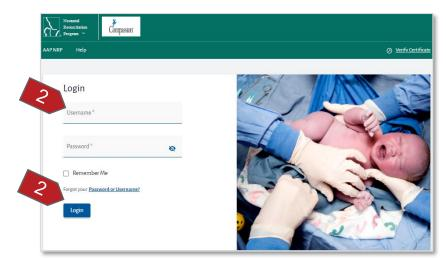
{subdomain}.nrplearningplatform.com}
or

www.nrplearningplatform.com

NOTE: Replace the subdomain for the organization in place of {subdomain}. The subdomain "hand" is used in this example image.

The user is navigated to 'Login' page.





- Enter the Username / NRP-GID & Password and click on the "Login" button.
- 3. Click on the "<Organization Name> Admin" widget.

NOTE: The role-specific widgets are made available only for the users having multiple roles in the NRP Learning Platform.



American Academy of Pediatrics

An American Heart Association and Laerdal Program

IMPROVEMENT"



Switching a role is possible at any point in time, which is covered under the title "Switching between Roles on the NRP Learning Platform".

The Organization User (NRP LMS) Interface is displayed on the 'Home' tab.



END OF INSTRUCTIONS



and Laerdal Program

Rev 1.0 - 09/30/2021





WI: Logging Out from NRP Learning Platform

- 1. Click the user icon.
- 2. Click the "Logout" option from the drop-down menu.



The user will be logged out & navigated to Login page.



END OF INSTRUCTIONS



Rev 1.0 - 09/30/2021

American Academy of Pediatrics

Learner (NRP LMS) Quick Start Guide Courses

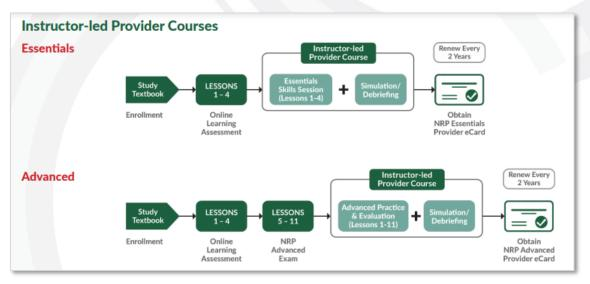


Courses

The Neonatal Resuscitation Program® (NRP®) course conveys an evidence-based approach to care of the newborn at birth and facilitates effective team-based care for healthcare professionals who care for newborns at the time of delivery.

Instructor-Led Provider Courses

Overview



NRP Essentials

This course content delivers curricula for Essentials Providers, which is appropriate for everyone involved in the care of a newborn and who may be called upon to initiate resuscitation including positive pressure ventilation.

NRP Advanced

This course content delivers curricula for Advanced Providers who may participate in neonatal resuscitation beyond positive pressure ventilation.



Learner (NRP LMS) Quick Start Guide Courses



Activities in a Course

The "Activity" page shows the different activities that are part of the course. The page shows a summary at the top, and details below, with buttons to act on the activity.

Activity				
Activity	y Status			
Part 1 eLearning Assessme Advances Course St	d Exam : Not started	Not started	Part 2 Instructor Led Event : Not starte	Notstarted ed
Part 1				
P .	Activity Name	Status	Results	Action
	eLearning: Online Learning Assessment	Not Started	N/A	Start Activity
	Activity Name	Status	Results	Action
	Advanced Exam	Not Started	N/A	🔒 Start Exam
	Activity Name	Status		Action
	Course Survey	Not Started		Provide Feedback
Part 2				
	Activity Name	Status	Results	Action
	Instructor Led Event	Not Registered	N/A	Register for Event



Learner (NRP LMS) Quick Start Guide Home Menu



Home Menu

The Home Menu is the landing page after logging in to the NRP LP. The side menu shows three tabs:

- Dashboard Provides quick access to common tasks, such as continuing or enrolling in courses, viewing learning history, etc.
- My Learnings Shows the Active Learnings as well as the Completed Learnings.
- My Certificates & eCards Shows the certificates and eCards that the learner has earned.

Neuendad Resuscitation Program -	<u>4</u>	Jack daniels Learner
Home Help		 Verify Certificate
^{tome > Dashboard} Welcome Home! Ja NRP Global ID:8JD-0506	ck daniels	
Dashboard	Tasks to Complete	
My Learnings	NRP 8th Edition Essentials Provider Curriculu	
My Certificates & eCards	Status- in Progress Assigned by European Forest Institute	
	Resume	
		Quick Links
		Browse Catalog Account Settings
	Learning History User Profile	OrderHistory
	View Learning History View Profile	Change your Password
		Resources
		Quickstart Guide
		User Manual

